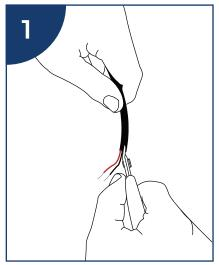
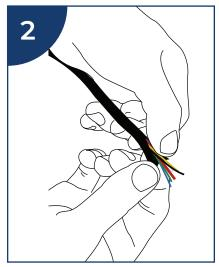
LevelPro® — LP 100 Tank Level Junction Box: Wire Stripping Guide

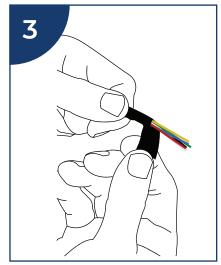




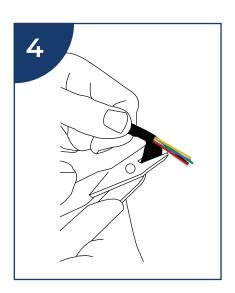
Cut cable to length



Slice and peel back Teflon® Jacket

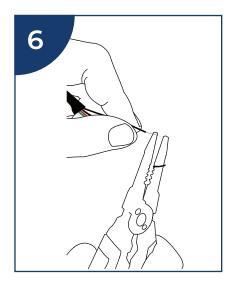


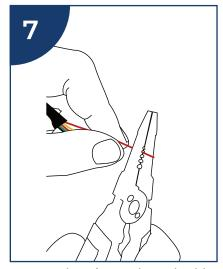
Cut the Teflon® Jacket



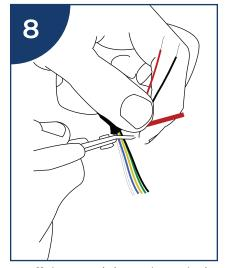
5

Expose the wire on the black cable

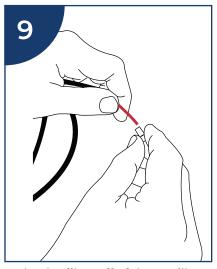




Expose the wire on the red cable



Cut off the remaining coloured wires

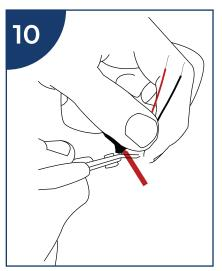


Take the filter off of the capillary tube after the cable is cut

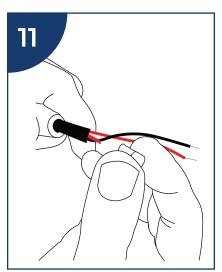
LevelPro® — LP 100

Tank Level Junction Box: Wire Stripping Guide




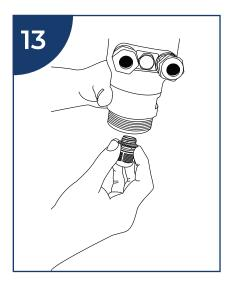


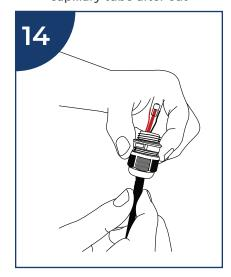
Cut the capillary tube on an angle





Put the filter back on the capillary tube after cut

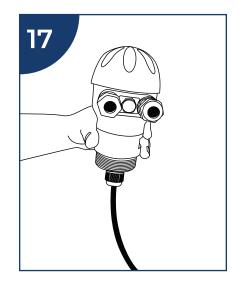












24-0241 © Icon Process Controls Ltd.