ToughSonic® 14 Level Sensor (NPT)

PC or Button Setup, Waterproof, Two Selectable Outputs

TSPC-N1S1 Series

TSPC sensors with SenixVIEW software put the power of ultrasonics in your hands yet retain the simplicity of push-button TEACH setup. You can quickly adjust, optimize, save and clone your applications without calibration!

ToughSonic sensors contain a rugged transducer potted in a stainless steel housing for long life.

Outputs respond to measured distance and non-contact technology means nothing touches your materials.

Many applications exist in all industries. Contact Senix today to discuss your specific needs.



Non-Contact Ultrasonic Distance & Level Measurement (NPT thread)

Features

Distance Measurements

- Long range, short dead band
- Unaffected by optical factors like color and transparency
- PC or button "teachable" setup
- Narrow beam with adjustments to optimize performance
- Temperature compensated

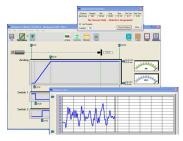
Packaging & Performance

- Quick mounting
- Durable sealed housing for wet or dirty applications
- Short & overload protected I/O
- Multi-sensor synchronization
- Adjustable sensitivity
- Rear status indicators (3)

Free Functionality using adjustable interface features like switch hysteresis and time delays to build complete solutions such as pump or material flow controllers. Save cost by eliminating PLCs, delay circuits and time delay relays!

PC Setup Power!

Use SenixVIEW software (see separate data sheet) to select and adjust all interfaces, timing parameters, filters and modes. Then view, analyze or log data to optimize your application.



Flexible configuration means fewer parts to stock and quick duplication! Higher volume OEM options are available.

Push-button "teach" features provide for several common adjustments when a PC is not available.

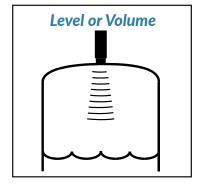
Output Selection

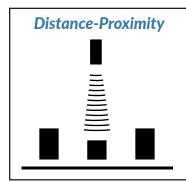
In addition to the model's RS-232 or RS-485 serial data interface there are two SenixVIEW selected outputs to suit your application. All outputs have configurable endpoints, setpoints, event responses and time delays.

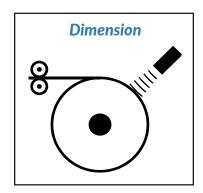
Voltage & Current Loop are both provided simultaneously in standard (0-10 VDC, 4-20 mA) or custom ranges. They are fully configurable and can either rise or fall with increasing distance.

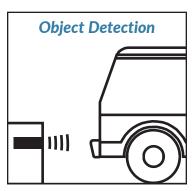
Switches can be selected in lieu of one or both analogs, and set to either "PNP" or "NPN" type (sourcing or sinking). Each has independently adjustable set point, hysteresis, window, initial conditions, ON delay, OFF delay and loss of target response for ultimate flexibility.

TOUGHSONIC® Tough. Smart. Connected.









Senix((

800 677 3649 802 489 7300

10516 Route 116 Suite 300, Hinesburg, VT 05461 USA



Phone: 800 677 3649 or 802 489 7300 FAX: 802 489 7400

Web: senix.com

e-mail: sales@senix.com

ToughSonic® 14 Level Sensor with NPT Threads

Specifications

Optimum Range	10 ft. (3 m)	Max Range	14 feet (4.3 m)	
Deadband	Typ. < 4 in. (100 mm)	Adjustment	Button "teach" or SenixVIEW	
Case Material	316 stainless steel	Configuration	Stored in non-volatile memory	
Temperature	-40 to 158 F (-40 to 70 C)	Outputs	Two selectable, plus serial data	
Humidity	0 to 100% operating	Transducer	Ruggedized piezoelectric	
Compensation	Temperature compensated	Protection	NEMA-4X, NEMA-6P, IP68	
Resolution	Serial data: 0.0034 in. (0.086 mm); Analog:4099 steps (0-10 VDC), 3279 steps (4-20 mA)			
Repeatability	Nominal 0.2% of range @ constant temp. Affected by target, distance, environment			
Update Rate	20 Hz (50 ms), SenixVIEW adjustable; also affected by SenixVIEW filter selections			
Output Selection	Voltage & 4-20 mA current loop (defaults), switches, or a combination; see Connections below			
Voltage Output	0-10, 0-5 VDC or PC customized, 10 mA max; also push-button teachable endpoints			
Current Loop	4-20 mA or PC customized, current sourcing, max. loop 450 Ω , teachable endpoints			
Sinking Switch	150 mA max. @ 40 VDC max., teachable set point & polarity, fault indication			
Sourcing Switch	150 mA max. @ input voltage, teachable set point & polarity, fault indication			
RS-232, RS-485	Modbus protocol, 9600 to 115200 baud, 8 data bits, 1 stop, no parity			
SYNC feature	Permits up to 32 sensors to operate in close proximity without interaction			
Target Requirements				
Objects	Detects flat or curved objects. Surface must reflect ultrasound to sensor			
Max. Distance	Affected by size, shape, orientation of target (sound level reflected back to sensor), environment			
	Restrict use to Optimum Range when using over a wide range of environmental conditions			
Orientation	Flat surfaces should be oriented perpendicular to sensor output beam			
Optical	Unaffected by target color, light, transparency or other optical characteristics			

Connections

Cable Connection	Wire	Description
Power	Brown	10-30 VDC @ 60 mA maximum; Typical: 45 mA @ 24 VDC (**)
Ground	Blue	Power and interface common
Voltage Output	White *	0-10 VDC, 0-5 VDC or custom end values between 0 and 10 VDC
Current Loop Output	Black *	4-20 mA or user adjusted end values between 4 and 20 mA
Switch #1 Output	Black *	Sinking ("NPN") or Sourcing ("PNP"), user selected
Switch #2 Output	White *	Sinking ("NPN") or Sourcing ("PNP"), user selected
RS-232 out / RS-485-	Gray	Serial data connection (depends on model - see part numbers)
RS-232 in / RS-485+	Yellow	Serial data connection (depends on model - see part numbers)

(*) Outputs on the black and white wires are SenixVIEW selected. The black wire options are 4-20 mA current loop or switch. White wire options are 0-10 VDC or switch. Switches can be sourcing or sinking. Max current loop resistance is derated below 15 VDC input voltage.

(**) At default update rate. Output currents not included.

Part Numbers

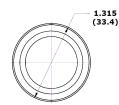
Model Number	Description
TSPC-N1S1-485	Analog, switch and RS-485 serial interface (allows addressable multi-sensor networks)
TSPC-N1S1-485A *	Same as above but with only RS-485 serial data interface *
TSPC-N1S1-232	Analog, switch and RS-232 serial data interface (PC COM port compatible)
TSPC-N1S1-232A *	Same as above but with only RS-232 serial data interface *

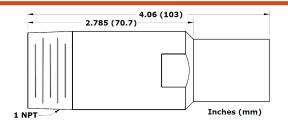
These products are also available with a 30 mm threaded body. See ToughSonic 14 data sheet.

* Models with "A" suffix are data communications only; Analog & switch outputs, pushbutton and interface LEDs are removed.

Senix also offers interconnection, communications, mounting and display accessories.

Dimensions





Mechanical

Dimensions are in inches (mm)
Standard Cable: 6.5ft (2m)
Ships with instructions
Total Weight: 14.2 oz (0.4 kg)